

About the Statement

The Economic Impact Statement provides information about the economic impact of Hill Air Force Base on the surrounding community. It is made available to federal, state and local officials and the general public.

An installation's economic impact on the local community is calculated by identifiable off-base local area spending from gross expenditures. All financial figures are rounded to the nearest dollar.

At a Glance

There are 27,365 total personnel within Hill Air Force Base, including 5,636 military, 5,591 military dependents and 16,138 civilians. Hill AFB has an annual federal payroll of \$1.34 billion and annual expenditures of \$710 million. Annually, Hill AFB creates approximately \$1.29 billion in jobs created with a total of \$3.34 billion in total annual economic impact.

PERSONNEL STRENGTH

Military + Dependents	11,227
Civilians + NAF Civilian	16,138
TOTAL	27,365

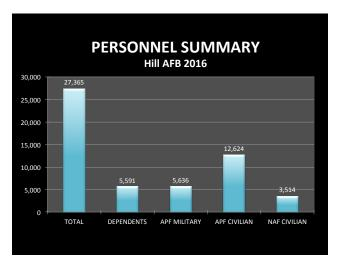
SUMMARY OF PERSONNEL

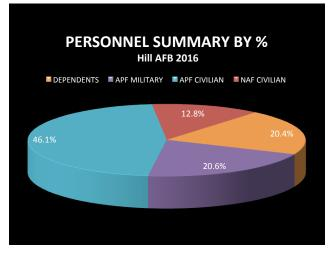
APPROPRIATED FUND & MILITARY	LIVING ON BASE	LIVING OFF BASE	TOTAL
Active Duty	438	3,994	4,432
AF Reserve/Air National Guide (ANG)	0	0	0
Non-Extended Active Duty Reserve/ANG	1	1,203	1,204
Trainees/Cadets	0	0	0
TOTAL	439	5,197	5,636
Active Duty Military Dependents	2,100	3,491	5,591

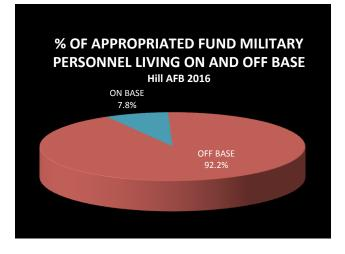
APPROPRIATED FUND CIVILIANS			
General Schedule 5,046			
Federal Wage Board	2,582		
AcqDemo 4,108			
Other 888			
TOTAL	12,624		

NON-APPROPRIATED FUND CONTRACT CIVILIANS & PRIVATE BUSINESS		
Civilian NAF	317	
Civilian BX	193	
Contract Civilians (not elsewhere included)	2,967	
Private Businesses On Base, By Type:	37	
Branch Banks/Credit Union	25	
Other Civilians (not elsewhere included)	12	
TOTAL 3,514		

The Hill Economic Impact Analysis is prepared by the Acquisition Cost Division, Hill AFB. Any questions, please contact 75th Air Base Wing Public Affairs at (801) 777-5201.

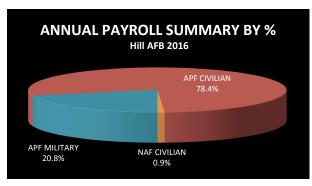


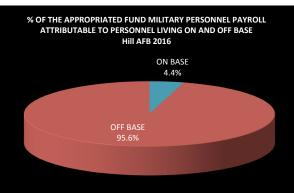






% OF APPROPRIATED FUND MILITARY PERSONNEL LIVING ON AND OFF BASE Hill AFB 2016 ON BASE 7.8% OFF BASE 92.2%





SUMMARY OF SALARIES

APPROPRIATED FUND MILITARY	LIVING ON BASE	LIVING OFF BASE	TOTAL
Active Duty	\$12,302,239	\$240,149,991	\$252,452,230
Air National Guard/Reserve	\$0	\$0	\$0
Trainees/Cadets	\$0	\$0	\$0
Non-Extended Active Duty ANG/Reserve	\$593,787	\$24,805,112	\$25,398,899
TOTAL	\$12,896,026	\$264,955,103	\$277,851,129

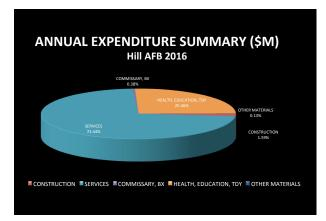
APPROPRIATED FUND CIVILIANS		
General Schedule \$418,244,919		
Federal Wage Board \$213,985,772		
AcqDemo \$340,431,911		
Other	\$76,473,822	
TOTAL	\$1,049,136,423	

NON-APPROPRIATED FUND CONTRACT CIVILIANS & PRIVATE BUSINESS		
Civilian NAF	\$7,064,427	
Civilian BX	\$2,859,361	
Contract Civilians (not elsewhere included)	\$0	
Private Businesses On Base, By Type:	\$1,730,293	
Branch Banks/Credit Union	\$735,750	
Other Civilians (not elsewhere included)	\$994,543	
TOTAL \$11,654,081		

Total Payroll: \$1,338,641,633



S80.0. \$700.0 \$5



SUMMARY OF ANNUAL EXPENDITURES

EXPENDITURES FOR CONSTRUCTION			
Military Construction Program \$7,425,000			
Non-Appropriated Fund	\$0		
Military Family Housing	\$0		
O&M	\$3,883,704		
Other	\$0		
TOTAL	\$11,308,704		

EXPENDITURES FOR SERVICES		
Services Contracts \$514,111,483		
Other Services (not elsewhere included) \$0		
TOTAL	\$514,111,483	

EXPENDITURES FOR PROCUREMENT OF MATERIALS, EQUIPMENT & SUPPLIES		
Commissary \$1,420,399		
Base Exchange (BX)	\$1,251,107	
Health (CHAMPUS, Government cost only) \$171,393,978		
Education (Impact aid and tuition assistance) \$420,114		
TDY \$8,910,206		
Other Materials, Equipment & Supplies (not included elsewhere)	\$897,000	
TOTAL /	\$184,292,804	

TOTAL EXPENDITURES: \$709,712,991

ESTIMATE OF NUMBER & DOLLAR VALUE OF INDIRECT JOBS CREATED

Type of Personnel	# of Base Jobs	Multiplier	# of Indirect Jobs
Active Duty Military	4,432	0.50	2,216
Reserve/ANG/Trainees	1,204	0.21	253
APF Civilians	12,624	1.66	20,956
Other Civilians	3,514	1.66	5,833
TOTAL	21,774		29,258

Estimated Number of Indirect Jobs Created	29,258
Average Annual Pay for the Local Community	\$44,130
Estimated Annual Dollar Value of Jobs Created	\$1,291,155,540

TOTAL ANNUAL ECONOMIC IMPACT ESTIMATE	
ANNUAL PAYROLL	\$1,338,641,633
Military	\$277,851,129
Federal Civilian	\$1,049,136,423
Other Civilian	\$11,654,081
ANNUAL EXPENDITURES	\$709,712,991
ESTIMATED ANNUAL \$ VALUE OF JOBS CREATED	\$1,291,155,540
Estimated Indirect Jobs Created	29,258
Average Annual Pay	\$44,130
GRAND TOTAL	\$3,339,510,164

